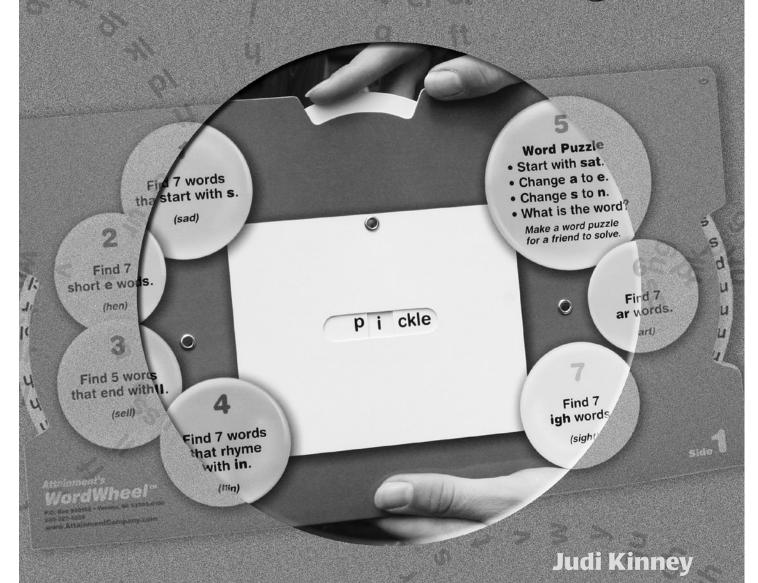
Attainment's

WordWheel" Workbook

A Hands-on Phonics Program



WordWheel[™] Workbook Win/Mac CD

Included with this book is a CD containing this complete book in PDF form for you to review and print out pages from your computer. This PDF (portable document format) requires Acrobat Reader to access.



- If you have Acrobat Reader software already on your computer, open Acrobat Reader, then open the WWheel.pdf on the CD.
- To install Acrobat Reader for Windows, run ARINSTALL.EXE. After installation, open Acrobat Reader, then open WWheel.pdf.
- To install Acrobat Reader for Mac, run Acrobat Reader Installer. After installation, open Acrobat Reader, then open WWheel.pdf.

Judi Kinney, Author

Beverly Potts, Illustrations and Graphic Design Reviewed by **Sue Lindsley**, Language Arts Teacher

An Attainment Company Publication ©2007 Attainment Company, Inc. All rights reserved. Printed in the United States of America ISBN 1-57861-595-X



Attainment Company, Inc.

P.O. Box 930160 • Verona, Wisconsin 53593-0160 USA Phone: 800-327-4269 • Fax: 800.942.3865

www.AttainmentCompany.com

Reproducible resources within this material may be photocopied for personal and educational use.

Table of Contents

Teacher's Guide and Objectives

5-10

WordWheel - Side One

Activity 1	s Words
Activity 2	Short e Words
Acitivty 3	Word that end with II 49−62
Activity 4	Words that Rhyme with in 63–70
Activity 5	Word Puzzles
Activity 6	ar Words
Activity 7	igh Words

WordWheel - Side Two

Activity 1	Words Ending in y
Activity 2	Word Puzzles, Part 2
Activity 3	Words Ending in ade 121–134
Activity 4	Short and Long Vowel Words135-144
Activity 5	Two-Letter Words
Activity 6	Homophones
Activity 7	Words Rhyming with Loose 167–174
Activity 8	Silly Stories

WordWheel Side 1 Activity 1

Words that Begin with s

Name _____

Date _____

sa Words

Directions: Find and complete the word that matches the picture.

1	sa_
2	sa_
3	sa_
4	s a
5	s a
6	s a
7	s a

Name _____

Date _____

More s Words

Directions: Find and complete the word that matches the picture.

1		si_
2		si_
3	6	si_
4		s i
5		s i
6		s i
7 Challenge:	OPEN	s e

Name	Da
ITALITIC	D

Date _____

Still More s Words

3

Directions: Find and complete the word that matches the definition.

1


A cloth belt.



What you can do with an email.



The bottom of a window.




4 Soft, shiny cloth made by silkworms.



5 A basin to wash hands.



6 Words set to music.



When a song is over, it has been _____.




8 Create your own:

Name Date

s Stories

Directions: Find the word to complete the story. HINT: Look at the vowel in the word.



When Sam was **Si**____ years old, he wanted to be a sailor. His dream was to join the Navy. His dream came true. Sam works on a **SU**____. His job is to **Si**____ behind the controls. Sam loves his job!

Sonya's Trip


Sonya went to the seashore. She put her lunch in a **Sa**_____.

Sonya made a **Sa**____ castle at the beach. She found a sea gull feather.

It was very **SO____**. Sonya saw an old tugboat that had **SU**____.

Sonya took some photos of her trip.









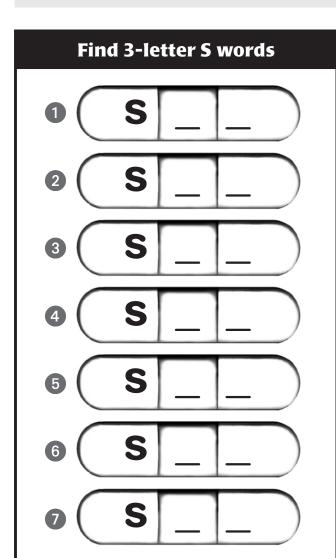
Name	Date					
	s Stories					
Di	Directions: Find one more s word, then use all of the words to write a story.					
Word Bank	sat	sing	song	sun]
	Title:					
						_
Draw a v	Draw a videophone picture of your story:					
Share yo	ur story.		V			

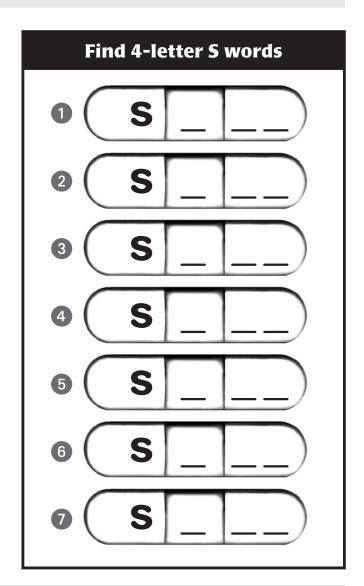
Name Dat

Date

s Word Quiz

Directions: Find and write words for each list. Share your words.





Directions: Pick one word. Write a sentence using the word. Share your sentence.

Word: _____

Name _____

Date _____

sh Words

Directions: Find and complete the word that matches the picture.

	sh a
2	sh ee _
3	sh i _
4	sh i
5	sh i
6	sh o _
7 Draw a picture to match the word:	sh e II

Name

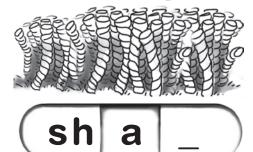
Date

More sh Words

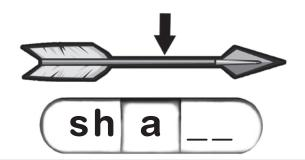
3

Directions: Find and complete the word that matches the definition.


1 a thick carpet



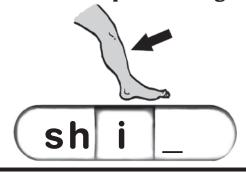
2 the handle of a spear



a place to store things




4 the front part of a leg




a small store



6 the opposite of open



timid or bashful



8 create your own:

sh	